

ISO 9001 : 2015 Certified Shah investor's chome Itd SERVICES THAT SECURE SMILES

MARKET PREVIEW FROM SHAH INVESTOR'S HOME LIMITED'S VIEW



Table of Contents

Page No.	Particulars
1	Market Commentary
2	Market Summary and Numbers that matter
3	G-Sec Yields, Currency Futures, Dollar Index, Key Commodities Tracker & Index Trend Analysis
4	Nifty Technical
5	Nifty Futures
6	Bank Nifty Futures
7	Nifty Options
8	Disclaimer

MARKET COMMENTARY

Firm trade continued over the Dalal Street on Tuesday's trading session, with both Sensex and Nifty ending on a strong note, as bulls held their tight grip. After a positive start, markets remained higher for the whole trading session, as India recorded daily cases below 3 lakh for the second straight day. The fresh case count in the last 24 hours stood at 2.63 lakh versus 2.81 lakh. Some support also came with the RBI data showing that India Inc's foreign investment in the first month of this current fiscal jumped by more than two-times year-on-year to \$2.51 billion.

Indices maintained strong gains in the second half of the trading session, as the Reserve Bank of India's (RBI) Monetary Policy Committee (MPC) member Ashima Goyal is expecting India's economy to do well once vaccination reaches a critical mass as pent up demand, global recovery and easy financial conditions will boost activities. Besides, markets regulator Sebi proposed an elaborate framework for setting up a gold exchange wherein the yellow metal will be traded in the form of electronic gold receipts and will help in having a transparent domestic spot price discovery mechanism.

Traders took a note of an RBI article stating that the double-digit growth registered by non-banking financial companies (NBFCs) during the second and third quarters of 2020-21 amid the disruptions caused by the COVID-19 pandemic reflects the 'resilience' of these entities. Domestic sentiments were positive even after Moody's Investors Service said if the second wave of the pandemic does not decline to more manageable levels and results in a prolonged and wider lockdown, it will have a more severe effect on companies' earnings recovery.

On the global front, European markets were trading higher as global markets look to break out from the gloomy sentiment seen at the start of the trading week. Asian markets settled higher on Tuesday, after Japan's machine tool orders rose for a fifth straight month in April and the pace of growth accelerated sharply. The figures from the Japan Machine Tool Builders' Association showed that machine tool orders grew 120.8 percent year-on-year following a 65.1 percent rise in March. Domestic demand surged 170.3 percent and foreign orders grew 251.3 percent. Compared to the previous month, orders decreased 3.1 percent in April after a 21.1 percent increase in February.



MARKET SUMMARY

Domestic Indices	Close	Points	% Change
SENSEX	50193.33	612.60	1.24
NIFTY	15108.10	184.95	1.24
MIDCAP	21232.21	390.01	1.87
SMLCAP	22847.90	288.98	1.28
BSEFMC	12967.13	-48.32	-0.37
AUTO	23166.35	716.73	3.19
POWER	2751.52	59.37	2.21
REALTY	2448.57	21.77	0.90
BSE IT	26571.84	230.15	0.87
BANKEX	38528.89	470.62	1.24
OIL GAS	15911.77	230.47	1.47
METAL	19435.71	295.61	1.54
INDIA VIX	19.24	-0.37	-1.89

ADVANCE-DECLINE

Index	Advance	Decline	Unchanged
NSE	1195	757	78
BSE	1901	1191	162

MARKET TURNOVER (₹ in Crs)

Segment	Current	Previous	Net %
BSE CASH	5019	5640	(11)
NSE CASH	80424	76208	6
NSE F&O	3649247	3306583	10

KEY INDICES RATIOS

INDEX	P/E	P/B	Dividend Yield
NIFTY	30.53	4.33	0.97
SENSEX	31.90	3.21	0.85

FII & DII - CAPITAL MARKETS (₹ in Crs)

FII-DII*	Buy	Sell	Net
DII	6301	5852	450
FII	8433	7815	618

Note: FII & DII Figures are provisional

FII DERIVATIVES (₹ in Crs)

FII	Buy	Sell	Net
Index Futures	6192.64	3116.62	3076
Index Options	330513.51	324552.12	5961
Stock Futures	14384.96	15341.69	(957)
Stock Options	19777.26	19603.98	173

PUT-CALL RATIO

Index	Current	Previous
NIFTY	1.40	1.40
BANK NIFTY	1.17	1.45

SECURITIES BAN FOR TRADE IN F&O FOR 19-05-2021

BHEL
CADILAHC
NATIONALUM
PNB
SAIL
SUNTV



10-YEAR GOVERNMENT SECURITIES YIELD

Country	Current	Previous	% Chg
INDIA	5.978	5.972	0.10
USA	1.642	1.640	0.12

CURRENCY FUTURES

Expiry	Close	Chg Point	% Chg
27 May-21 USD-INR	73.18	-0.26	-0.35
27 May-21 EUR-INR	89.34	0.01	0.01
27 May-21 GBP-INR	103.80	0.24	0.23
27 May-21 JPY- INR	67.15	-0.16	-0.24

DOLLAR INDEX

Dollar Index	Current	Previous	% Chg
DXY	89.86	90.16	-0.34

KEY COMMODITIES TRACKER

Commodity	Current	Chg Point	% Chg	
Gold	1864.00	-4.86	-0.27	
Silver	28.11	-0.13	-0.49	
Crude-Oil	65.77	-0.50	-0.75	
Brent-Crude	69.16	-0.30	-0.43	

INDEX TREND ANALYSIS

INDEX	CLOSE	S2	S1	PIVOT	R1	R2	DAILY	WEEKLY	MONTHLY
NIFTY	15108	15003	15055	15096	15149	15190	Buy	Neutral	Buy
SENSEX	50193	49801	49997	50155	50351	50509	Buy	Neutral	Buy
NIFTY FUTURES	15151	15030	15090	15133	15193	15236	Buy	Neutral	Buy
BANK NIFTY	33922	33520	33721	33932	34133	34344	Neutral	Neutral	Buy
CNX IT	25958	25711	25835	25964	26088	26218	Sell	Neutral	Buy
CNX MIDCAP	25267	24942	25104	25213	25375	25484	Buy	Buy	Buy
CNX SMALLCAP	9000	8910	8955	8994	9039	9078	Buy	Buy	Buy
INDIA VIX	19.24	17.74	18.49	19.05	19.80	20.36	Sell	Sell	Neutral



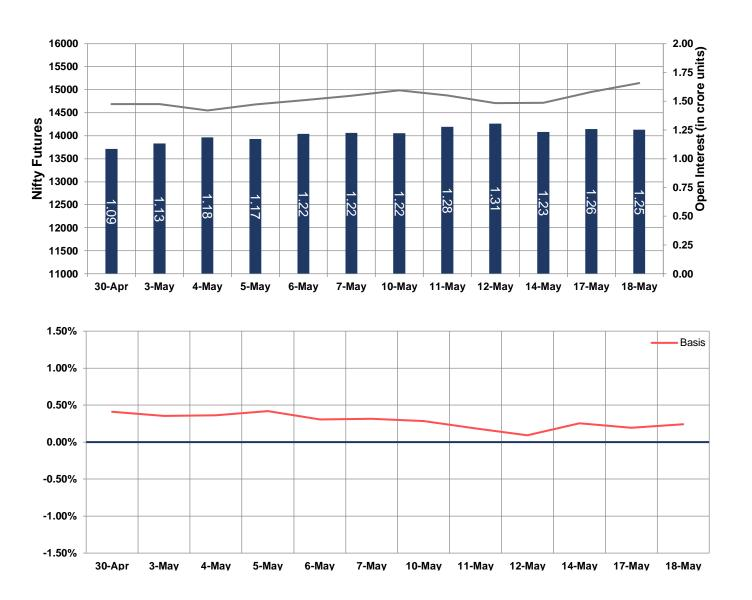
NIFTY TECHNICAL & INDICES LEVEL



Nifty Cash prices have settled at 15108.10 up by 1.24 percent from the previous close. On the upper side it has resistance of 15190 and 15235 levels, while lower side it has support of 15040 and 14930 levels. Intraday traders should be cautious and take position accordingly.



NIFTY FUTURES



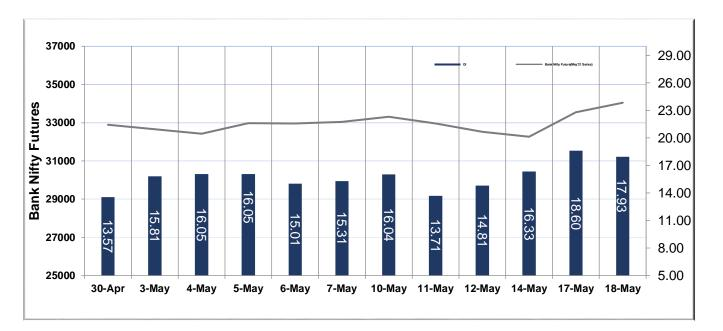
ISO 9001 : 2015 Certified

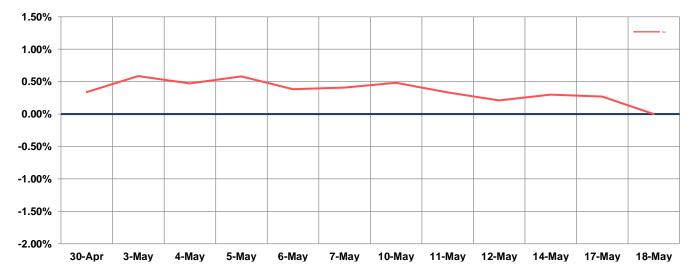
CES

Shah SERVI

Morning Mantra

BANK NIFTY FUTURES





R

ILES

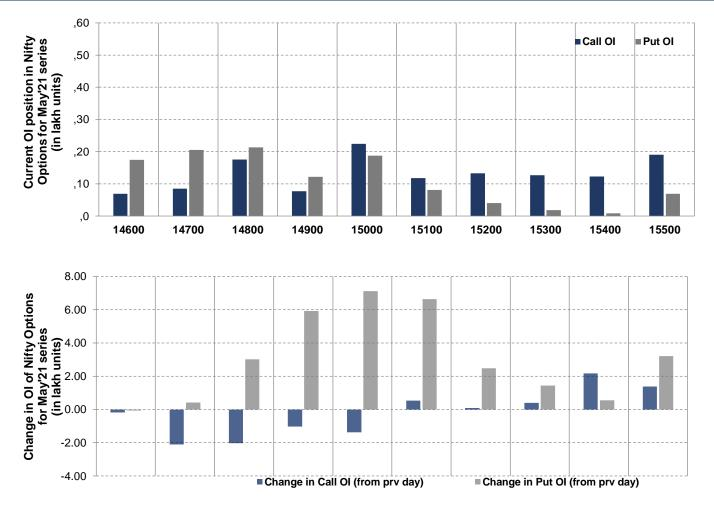
SECURE

S

ISO 9001 : 2015 Certified Shah investor's home Itd SERVICES THAT SECURE SMILES

Morning Mantra

NIFTY OPTIONS



- Among Nifty calls 15,000 SP from the May month expiry was the most active call with a reduction of 0.14 million in open interests.
- Among Nifty puts 14,800 SP from the May month expiry was the most active put with an addition of 0.30 million in open interests.
- > The maximum OI outstanding for Calls was at 15,000 SP (2.25mn) and that for Puts was at 14,800 SP (2.13mn)



Disclaimer:

The Information provided by SMS or in newsletter or in any document has been prepared by Shah Investor's Home Ltd (SIHL). The Information provided by SMS or in newsletter does not constitute an offer or solicitation for the purchase or sale of any financial instrument or as an official confirmation of any transaction. The information contained herein is from publicly available data or other sources believed to be reliable, but we do not represent that it is accurate or complete and it should not be relied on as such. SIHL or any of its affiliates/ group companies shall not be in any way responsible for any loss or damage that may arise to any person from any error in the information contained in this report or SMS. This Information provided by SMS, reports or in newsletter is provided for assistance only and is not intended to be and must not alone be taken as the basis for an investment decision. The user assumes the entire risk of any use made of this information. Each recipient of this Information provided by SMS, report or in newsletter (including the merits and risks involved), and should consult his own advisors to determine the merits and risks of such investment. The investment discussed or views expressed may not be suitable for all investors. This information is strictly confidential and is being furnished to you solely for your information.

The information should not be reproduced or redistributed or passed on directly or indirectly in any form to any other person or published, copied, in whole or in part, for any purpose. The information provided by report or SMS is not directed or intended for distribution to, or use by, any person or entity who is a citizen or resident of or located in any locality, state, country or other jurisdiction, where such distribution, publication, availability or use would be contrary to law, regulation or which would subject SIHL and affiliates/ group companies to any registration or licensing requirements within such jurisdiction. The distribution of this Information provided by SMS or in newsletter in certain jurisdictions may be restricted by law, and persons in whose possession this Information provided by SMS or in newsletter comes, should inform themselves about and observe, any such restrictions. The information provided by SMS, report or in newsletter is as of the date of the issue date of report or the date on which SMS provided and there can be no assurance that future results or events will be consistent with this information. This information is subject to change without any prior notice. SIHL reserves the right to make modifications and alterations to this statement as may be required from time to time. However, SIHL is under no obligation to update or keep the information current.

Nevertheless, SIHL is committed to providing independent and transparent recommendation to its client and would be happy to provide any information in response to specific client queries. Neither SIHL nor any of its affiliates, group companies, directors, employees, agents or representatives shall be liable for any damages whether direct, indirect, special or consequential including lost revenue or lost profits that may arise from or in connection with the use of the information. Past performance is not necessarily a guide to future performance. The disclosures of interest statements incorporated in the Information provided by SMS, report or in newsletter are provided solely to enhance the transparency and should not be treated as endorsement of the views expressed in the report. The analyst for this report certifies that all of the views expressed in this report accurately reflect his or her personal views about the subject company or companies and its or their securities, and no part of his or her compensation was, is or will be, directly or indirectly related to specific recommendations or views expressed in this report.

About Us:

Shah Investor's Home Ltd (SIHL) is an ISO 9001:2015 Certified financial Services Company established in 1994 at Ahmadabad, Gujarat. Customer satisfaction is guaranteed through our diversified product portfolio, professional management and customer first attitude. SIHL was the first broking house in Gujarat with membership in National Securities Depository Ltd (NSDL) and was the first broking name providing services in NSE F&O in Ahmedabad. Today, SIHL ranks among the top most players in Gujarat in retail stock broking area with 45 branches, 350 franchisee across India and providing service to more than 1,25,000 clients.